Form 1699-150403

PAC Project Software Suite

Features

- Control programming, HMI development, OPC communication, and database connectivity in one integrated package
- Single tag database is shared by all components
- I/O points and variables have user-defined names; commands are in plain English
- Easy-to-use graphical interfaces for development and debuaaina
- Fully integrated with SNAP PAC controllers and the SNAP PAC System



The PAC Project Software Suite from Opto 22 provides the software you need for industrial automation, remote monitoring, and data acquisition applications in any field. One of four components of the SNAP PAC System, PAC Project software is fully integrated with SNAP PAC controllers, brains, and I/O, making it easy to understand, select, buy, and apply an automation system for your needs.

Easy to use and suitable for projects from simple equipment management to full industrial control, the PAC Project Software Suite comes in two forms: PAC Project Basic and PAC Project Professional.

PAC Project Basic is free and includes everything you need for most applications: control programming, HMI creation, and I/O configuration software.


PAC Project Professional adds OPC communication, database connectivity, and support for Ethernet link redundancy and controller redundancy. Legacy hardware is supported with a SNAP PAC S-series controller.

Both PAC Project Basic and PAC Project Pro include the following:

- **PAC Control** for developing control applications to run on an Opto 22 SNAP PAC controller
- **PAC Display**[™] for developing human-machine interface applications (HMIs) for technicians and operators
- **PAC Manager**[™] for configuring and inspecting Opto 22 SNAP PAC controllers, brains, and I/O

In addition, PAC Project Professional adds:

- **OptoOPCServer**[™] for OLE for Process Control (OPC) communication with OPC 2.0 clients
- **OptoDataLink**[™] for sharing SNAP PAC System data with **ODBC-compliant databases**



PAC Project Software Suite

• **SoftPAC**[™] for software-based programmable automation control

Individual software components of PAC Project Pro are also available for separate purchase.

Part Numbers

Part	Description	
PACPROJECTPRO	PAC Project Professional complete software suite and documentation on CD	
PACPROJECTBAS	PAC Project Basic software suite and documentation (in PDF format) available for free download	
PACCONTROLPRO	PAC Control Professional software and documentation on CD	
PACCONTROLBAS	PAC Control Basic software and documentation (in PDF format) available for free download	
PACDISPLAYPRO	PAC Display Professional software and documentation on CD	
PACDISPLAYBAS	PAC Display Basic software and documentation (in PDF format) available for free download	
OPTOOPCSERVER	OptoOPCServer software and documentation on CD	
OPTODATALINK	OptoDataLink software and documentation on CD	
PACMANAGER	PAC Manager software and documentation (in PDF format) available for download.	
SOFTPAC	Software-based programmable automation controller for PC-based control, with PAC Project Basic software and documen tation in PDF (download)	
PACTERMSSD	PAC Terminal SSD software and documentation (in PDF format) available for download.	

The SNAP PAC System

PAC Project is one of four components of the SNAP PAC System. The other three are:

SNAP PAC controllers. SNAP PAC programmable automation controllers run PAC Control strategies. SNAP PAC R-series controllers mount on the rack with the input/output (I/O) modules and include I/O processing and communications as well as control. Standalone SNAP PAC S-series controllers offer more power for complex distributed systems, support for legacy hardware, and redundant controller capability. Both the R-series and the S-series have dual, independent Ethernet network interfaces for segmented networks or Ethernet link redundancy. Wired+Wireless models can run on a wireless LAN, on a wired network, or on both at once.

SNAP PAC brains. These I/O and communication processors provide distributed intelligence under the control of a SNAP PAC controller. For Ethernet-based networks, choose a SNAP PAC EB-series brain; for serial networks, choose an SB-series brain used with an S-series controller. Both brains handle digital, analog, and special-purpose I/O modules. Wired+Wireless EB-series brains can run on a wireless LAN, on a wired network, or on both at once.

SNAP I/O modules. Opto 22 SNAP analog, digital, serial, and special-purpose input and output modules can be used with the SNAP PAC system. SNAP I/O provides a wide range of signal types for any application. Modules, brains, and R-

series controllers mount on SNAP PAC racks, which can hold 4, 8, 12, or 16 modules. Each module contains from 1 to 32 I/O points.

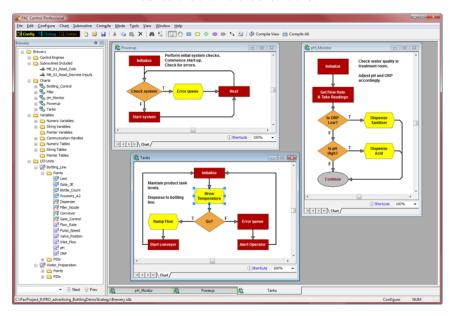
Advantages of the SNAP PAC System

The integrated software and hardware of the SNAP PAC system make it easier to understand, select, and apply an automation, monitoring, or data acquisition system for your needs. The components all work together and the system can be easily extended as your needs grow, requiring a minimum of reprogramming and rewiring.

 SNAP PAC SB-series brains for serial networks do not support serial SNAP I/O modules. See Opto 22 form 1689, the SNAP PAC Brains data sheet, for specific compatibility information. Software is simple to use and commands are in plain English. A single tagname database is shared by all software components, so the I/O points and data elements you define during control programming are automatically available when you're building an HMI or configuring data to send to OPC clients and databases. And since you give I/O points and other data elements meaningful names that suit the way you are using them, troubleshooting and maintenance are easier.

PAC Control

PAC Control is an intuitive, flowchart-based programming and debugging tool for industrial automation, remote monitoring, and data acquisition applications. Using PAC Control, you create, download, and run control programs on a SNAP PAC standalone or on-the-rack controller.



PAC Control Basic includes all the features you need for most applications, including:

- A Strategy Tree that provides a graphical view of your control system configuration, including I/O points and variables
- A comprehensive, plain-English command set, including commands for analog process and digital sequential control, complex math, conditional branching, string handling, serial device control, PID loop control, data arrays, and other complex functions
- Flowchart-based programming, which lets you write control strategies visually and offers a more intuitive alternative to ladder logic programming
- **OptoScript** programming, an optional advanced scripting language similar to C or Pascal, ideal for experienced

Form 1699-150403

PAC Project Software Suite

control engineers who prefer a procedural approach to program development

- **Subroutines** for more efficient programming. Subroutines are especially useful for repeated tasks or processes that are used in multiple control strategies.
- A graphical **debugger** for stepping through a control program and its subroutines in real time

PAC Control Professional includes everything in PAC Control Basic and adds the following features:

- The ability to use redundant controllers or create redundant Ethernet links or a segmented control network
- Additional I/O-related data types in subroutines
- A migration path for Opto 22 FactoryFloor® customers, including support for serial-based mistic I/O units (requires SNAP PAC S-series controller) and a conversion utility to move older OptoControl™ 4.1 strategies to PAC Control

For a comparison of features available in PAC Control

Professional and PAC Control Basic, see "PAC Project Basic and Professional Comparison" on page 7.

PAC Control Strategy

Using PAC Control on a PC, you create and debug a program (called a control *strategy*) to automate a process. You then download your strategy to the memory of a SNAP PAC controller, which runs the strategy independently of the PC. You can easily modify the program when necessary using PAC Control; however, you can turn off your PC or use it for other applications while the controller runs the program. If needed, you can also download a second,

alternate strategy to the controller and then switch rapidly between them with minimum downtime.

A strategy is composed of a series of process flowcharts or *charts*, each of which controls one aspect of the automated process. Each chart is made up of blocks connected by arrows, which show the process flow. Each block in a chart contains one or more commands or conditions, such as *Convert Number to String* or *Start Counter* or *Chart Running?* The shape of the block indicates its function. For example, a rectangle is an action, while a diamond is a condition.

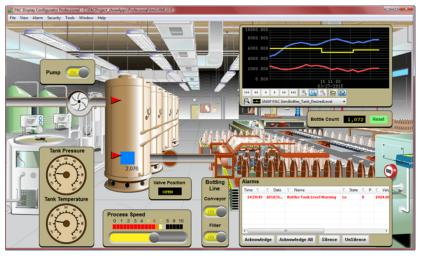
An Opto 22 SNAP PAC S-series controller can run up to 32 charts simultaneously; the SNAP PAC R-series can run up to 16 charts at once. Many more charts can be included in the strategy.

Strategy Security

PAC Terminal SSD (Secure Strategy Download™) allows you to safely distribute a strategy and to protect it once it is downloaded to a controller. PAC Terminal SSD also can ensure that new firmware is from Opto 22 and has not been modified by anyone. PAC Terminal SSD is available from the Opto 22 website at www.opto22.com. There you will find instructions on how to register your copy of PAC Terminal SSD in order to obtain your password and software.

PAC Display

PAC Display Basic is a user-friendly HMI package for building operator interface applications to communicate with SNAP PAC controllers. PAC Display offers rich features, including alarming, trending, security, and a built-in library of 3,000 industrial automation graphics. PAC Display uses a fast, multithreaded scanning engine.



PAC Display Professional adds the capability to use redundant scanners, redundant Ethernet links, or a segmented control network on SNAP PAC controllers. PAC Display Professional can connect to legacy ioProject controllers and Ethernet-based FactoryFloor controllers running OptoControl strategies, and it can also import projects created in OptoDisplay, a part of FactoryFloor. Also, you can configure an ODBC database for logging SuperTrend, Historic Log, and Runtime Operator Logging data files.

The power of PAC Display lies in its close integration with Opto 22 controllers running control strategies. PAC Display monitors these systems to give operators, technicians, and engineers the information they need at a glance, while transferring operator instructions to the control hardware. PAC Display also displays data trends and x-y plots, logs historic data, and handles alarms.

PAGE

actually sampled. For historical data, you can just click on a point to see the exact date, time, and value when the data was scanned.

Alarming

You can view and acknowledge alarms in PAC Display, as well as see an alarm history for each alarm point. You can determine which alarm points to set up, define alarm thresholds, and choose colors for alarm states. Sound files can be added, and comments or messages can be displayed in alarm graphics while PAC Display is running.

An automatic response to an alarm can be set up to provide immediate action, such as automatically closing a valve when a specific alarm goes off. You can also set priorities for alarms, so that an operator can choose to receive only higher priority alarms during startup, for example.

In addition, you can send the historical log of all alarms to a printer and also to a user-configurable ASCII text file that can be easily imported for analysis into Microsoft Excel, Access, or other applications.

PAC Manager

PAC Manager is a configuration and maintenance tool used for:

- Assigning IP addresses
- Setting up security on Opto 22 Ethernet devices
- Upgrading firmware
- Configuring I/O points and I/O unit features
- Inspecting, reading from, or writing to devices for testing

PAC Manager includes tools for configuring multiple Ethernet devices at once. For example, if you have I/O units that use the same configuration, you can configure all of them simultaneously.

OptoOPCServer

OptoOPCServer is part of PAC Project Professional and can also be purchased separately. A fast and efficient OPC 2.0-compliant server, OptoOPCServer handles communications between multiple OPC clients and Opto 22 devices. It lets OPC client software interface with the following Opto 22 hardware:

- SNAP PAC System controllers running PAC Control strategies
- Independent SNAP PAC EB brains
- Legacy independent Ethernet-based I/O units
- Controllers running legacy ioControl[™] and Ethernet-based OptoControl strategies

Key Features in PAC Display

- Close integration with SNAP PAC controllers
- Data trending and logging
- Alarming
- Library of 3,000 industrial automation graphics
- Fast, multithreaded I/O scanner
- Operator authentication and data encryption
- Affordable per-seat licensing
- · No tag limits

Integration

SNAP PAC industrial controllers are programmed using PAC Control. When you build a control program, or *strategy*, using PAC Control, the database of I/O and variables you create in PAC Control is automatically shared with PAC Display. This single tagname database eliminates the need to create duplicate databases and eliminates tagname-related errors.

Ease of Use

In PAC Display you construct your operator interface, referred to as a *project*, by designing graphical objects and then linking them to tags in the corresponding PAC Control strategy. Onscreen windows can combine pictures, symbols, bitmap graphics, and graphics with 3D effects. You can create graphics using built-in drawing tools, import them from other applications, or select them from the Symbol Factory, PAC Display's extensive built-in library of industrial automation graphics. Displays can also include controller-driven animations and operator-driven commands.

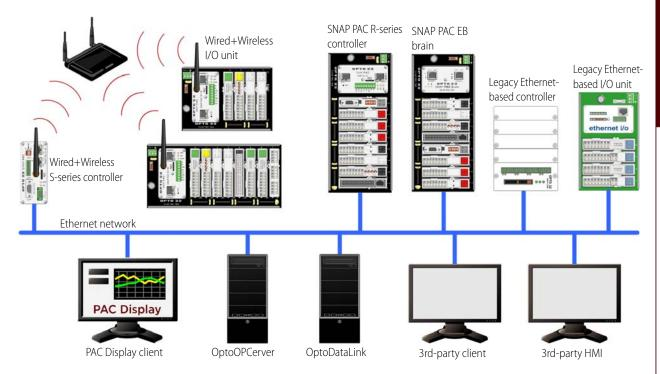
Security

PAC Display lets you control access to an operator interface based on users and groups defined in Microsoft Windows. Permissions can be defined for individual on-screen controls, and access to the interface itself can be password protected. Login and detailed usage information can be saved to an encrypted operator action log file. These security features can help applications meet U.S. FDA 21 CFR Part 11 regulations for digital data recording, storage, and handling.

SuperTrends

With PAC Display's SuperTrend feature, you can plot trends using real-time data, historical data, or both, switching between current data and previously logged data with the click of a button.

With 16 available pens, you can plot 16 variables or I/O points per trend window. Point markers show you when data is



OptoOPCServer can manage communication with Opto 22 devices not only for OPC clients, but also for OptoDataLink and for multiple seats of PAC Display. Because OptoOPCServer uses a report-by-exception method of communicating with clients, it is strongly recommended when multiple clients need to access Opto 22 systems. OptoOPCServer reduces network traffic on the industrial automation and manufacturing network, and systems run faster.

Where multiple PCs are running the same or different PAC Display projects, OptoOPCServer works closely with PAC Display to provide fast data scanning. In fact, OptoOPCServer is the critical component for scaling up a PAC Display monitoring system for optimum performance.

Since OptoOPCServer can communicate with both the SNAP PAC System and legacy Ethernet-based Opto 22 systems, you can consolidate data from all these systems into the OPC client software of your choice.

Client software can include PAC Display (either Basic or Pro), OptoDataLink, OPC 2.0-compliant products, third-party HMI and data acquisition packages, and custom software applications you create with tools such as Visual C++*.

OptoOPCServer includes these software components:

- Opto Browser Configurator, which provides an easy drag-and-drop method of building OPC databases from the tag databases already created in your control strategies.
- OptoOPCServer, which runs on a Windows-based PC.

 OptoOPCServer debug monitor, for viewing the activity between OPC clients, OptoOPCServer, and Opto 22 devices

OptoDataLink

Providing data exchange with popular databases such as Microsoft SQL Server, Microsoft Access, and MySQL, OptoDataLink connects your SNAP PAC System with the tools used for making business decisions, bringing realtime, accurate data to decision makers.

OptoDataLink is included in PAC Project Professional and is also available for separate purchase.

OptoDataLink transparently provides multiple connections for exchanging data. Thanks to PAC Project's single tagname

	ottling_Cell1.xml				
File Edit Run Help					
🛅 😅 🔙 l 🔫 🤫	ı ▶ ■				
Choose a Data Link Bottling Cell 1	Configure Bottling Cell 1				
	Data comes from: Opto Controller Opto Controller				
	Data items to scan:				
	[MMI0liphcp:127.0.0.1:2001]STATE[2]				
	OPC Server Location: This Computer Operails				
	and goes to: Database Oatabase Oatabase				
	Database Product: Access				
	Database Location: C:\ioProject_Pro\OptoDataLink\db1.mdb				
	Table name: Batch_0703a				
	Database Columns:				
	when: Interval				
	Interval: 0 Hours, 1 Minutes, 0 Seconds, 0 00 Milliseconds				
The first tag in this	depending on: Always				
source will be sent to the first part of your destination.	Data will always flow. Choose a different condition to refine your data exchanges.				

PAGE

database, the data elements you created when programming your PAC Control strategy—such as I/O points and variables—are automatically available for use in OptoDataLink.

Simply choose data elements from the list, and use OptoDataLink's flexible configuration tool to create a data connection, or *link*, between the data source and data destination. The data destination can be a text file as well as a database

SoftPAC

SoftPAC[™] is a software-based programmable automation controller (PAC) designed for PC-based control. SoftPAC gives you the choice of running your control program on a computer in a Microsoft Windows environment rather than on a standalone or rack-mounted PAC.

SoftPAC is ideal for machine builders or OEMs who may already have a PC in their product or want to use one for a new design. SoftPAC can provide significant savings in hardware costs for some applications.

SoftPAC is especially useful for applications requiring:

- · Extended file storage
- Frequent access to files
- Math-intensive processes
- A large number of control flowcharts running at the same time. For example, industrial engineers working with gas density calculations, solar tracking, and encryption can greatly reduce calculation time.

Using SoftPAC, you can take advantage of a PC's ability to quickly read and write to files as well as its greater space for data storage. A large refrigerated warehouse, for example, may need to log gigabytes of temperature, power, compressor, and door status data. SoftPAC handles large amounts of data with ease, because file operations are limited only by the size of the PC's hard drives and the available network volumes.

Another advantage is that SoftPAC can be run as a service. When SoftPAC runs as a service, an operator does not have to log in; the controller can start when the PC is turned on.

Computer Requirements

To use PAC Project applications with your PC, you must have the following minimum computer configuration:

- A computer with at least the minimum processor and memory required for your version of Microsoft Windows, and Ethernet capability. Additional memory may be required for some configurations.
- VGA or higher resolution monitor (Super VGA recommended). Minimum size: 800x600 with small fonts.

PAC Project Software Suite

- Mouse or other pointing device
- Installed Windows printer (optional)
- Microsoft Windows 8.1 Pro (32-bit or 64-bit), Windows 7
 Professional (32-bit or 64-bit), Windows Vista® Business (32-bit), or Windows XP Professional (32-bit, with Service Pack 2 or higher), Windows Server 2008 R2 (OptoOPCServer and OptoDataLink only).

NOTE: Other versions of Microsoft Windows server and embedded Windows operating systems are not supported. In addition, Windows Server 2008 is the only Windows Server version supported and it is only supported by OptoOPCServer and OptoDataLink.

- If your PAC Display Pro project accesses an M4-series controller (such as a SNAP-LCM4 or M4RTU) via an Ethernet connection, controller firmware version R4.1a or newer is required. In addition, in order to access strings or string tables, controller firmware R4.1d or newer is required.
- At least 124 MB of available hard drive space for PAC Project Basic, or 154 MB for PAC Project Pro. At least 1,000 MB (1 GB) is recommended for PAC Display, OptoDataLink, or OptoOPCServer projects with more than 10,000 tags.

How to Obtain PAC Project

PAC Project software suite. You can obtain the PAC Project software suite as follows:

- Get **PAC Project Basic** free on the CD that comes with any SNAP PAC controller. Or download it for free from our website, www.opto22.com.
- Purchase PAC Project Professional on CD, including all software, with complete documentation in Adobe Acrobat PDF format. Or, to get PAC Project Pro sooner, buy and download the software from the Opto 22 website at www.opto22.com; the CD will be shipped to you. The purchase price for PAC Project Pro is for one seat.

PAC Control Pro, PAC Display Pro, OptoOPCServer, OptoDataLink, or SoftPAC. Purchase PAC Control Pro, PAC Display Pro, OptoOPCServer, OptoDataLink, or SoftPAC either separately or as part of the complete PAC Project Professional software suite. The purchase price for PAC Control Pro or PAC Display Pro is for one seat.

NOTE: OptoOPCServer is strongly recommended for multiple seats of PAC Display and is required for OptoDataLink.

PAC Project Basic and Professional Comparison

PAC Project Software Suite

The following table compares the features in version 9.4 of PAC Project™ Basic and PAC Project Professional. See Opto 22 form #1677, the SNAP PAC Controller and Brain Comparison Chart, for more details on controllers.

	Feature	Basic	Pro
	PAC Control [™] Basic	•	•
	PAC Control Professional		•
	PAC Display [™] Basic	•	•
Included software	PAC Display Professional		•
	PAC Manager [™]	•	•
	OptoOPCServer™		•
	OptoDataLink [™]		•
	SoftPAC [™]		•
	Control software: PAC Control		
Compatible controllers	SNAP PAC S-series standalone industrial controllers	•	•
	SNAP PAC R-series on-the-rack controllers	•	•
	SoftPAC software-based controller	•	•
	Built-in I/O unit (in SNAP PAC R-series controllers)	•	•
Compatible brains	SNAP PAC brains	•	•
	G4EB2 brains	•	•
	Serial <i>mistic</i> [™] brains/bricks*: B3000-B, B3000, SNAP-BRS, B100, B200, G4D16R, G4D32RS, G4A8R		•
Network	Controller to PC: Wired Ethernet Wireless 802.11a,b,g (Wired+Wireless controller required)	•	•
	Controller to I/O: S-series—Ethernet to EB brains and serial to SB and mistic brains R-series—Ethernet only. Wireless with Wired+Wireless controllers.	•	•
	Controller to third-party devices: Ethernet or serial	•	•
	Support for Ethernet link redundancy or segmented control network		•
	Support for controller redundancy (S-series only)		•
	Flowchart programming	•	•
	OptoScript programming	•	•
	Subroutines (debuggable)	•	•
Main factures	Graphical debugger	•	•
Main features	Conversion utility for OptoControl strategies (version 4.1 and newer)		•
	Support for serial mistic I/O units*		•
	Ethernet link redundancy (with R-series I/O units)		•
	Controller redundancy*		•
Maximum charts run- ning at once	On SoftPAC (plus host task)	64	64
	On SNAP PAC S-series (plus host task)	32	32
	On SNAP PAC R-series (plus host task)	16	16

	Feature	Basic	Pro
	PID algorithms for Ethernet	4	4
	PID algorithm for <i>mistic</i> serial*		1
Proportional-integral	Loops per SNAP PAC brain	96	96
derivative (PID) loops	Loops per <i>mistic</i> brain/brick*		8
·	Graphical tuner for Ethernet PID loops	•	•
	Graphical tuner for mistic* PID loops		•
Ethernet link redundancy	Primary and secondary IP addresses for controllers and R-series I/O units		•
	PAC Control commands can be used to control redundancy algorithm		•
Controller	PAC Redundancy Manager utility		•
redundancy*	Checkpoint blocks and redundant/persistent tags		•
	Allen-Bradley DF1 Integration Kit	•	•
A 1 PM	Modbus Integration Kit (serial and TCP)	•	•
Additional toolkits	Controller Area Network (CAN) Integration Kit	•	•
	Other Integration Kits (BACnet, TL1, DNP3, IEC60870-5)	•	•
	HMI software: PAC Display		
	Alarming	•	•
	Trending	•	•
	Logging	•	•
	Operator authentication and login	•	•
	3000-graphic library	•	•
Main features	Additional graphics tools for PID and embedding web pages		•
Main features	Data logging to MySQL, Microsoft [®] SQL Server, and other ODBC databases		•
	Conversion utility for OptoDisplay projects		•
	Ethernet link redundancy		•
	Scanner redundancy		•
	Primary and secondary scanner		•
	SNAP PAC controllers	•	•
Controllers supported	Controllers running ioProject	•	•
supported	Controllers running FactoryFloor on Ethernet network		•
Ethernet link redundancy	Primary and secondary IP addresses for control engine		•
	OPC server: OptoOPCServer		
OPC version	OPC 2.0-compliant		•
	Database connectivity: OptoDataLink		
Databases supported	Built-in, easy data transfer to Microsoft SQL Server, Microsoft Access, MySQL, text files	**	•
	PC-based control: SoftPAC		
Compatible brains	SNAP PAC (R-series and EB-series)	• ***	•
	G4EB2 brains	• ***	•

^{*} Requires SNAP PAC S-series controller(s)

^{**} Limited options using strategy logic if the user is an expert at database programming

^{***} SoftPAC must be purchased separately.

More About Opto 22

Products

Opto 22 develops and manufactures reliable, flexible, easy-to-use hardware and software products for industrial automation, energy management, remote monitoring, and data acquisition applications.

groov

groov puts your system on your mobile device. With zero programming, you can build mobile operator interfaces to monitor and control systems from Allen-Bradley, Siemens, Schneider Electric, Modicon, and many more. Web-based groov puts mobile-ready gadgets at your fingertips. Tag them from your existing tag database, and they automatically scale for use on any device with a modern web browser. See groov.com for more information and your free trial.

SNAP PAC System

Designed to simplify the typically complex process of selecting and applying an automation system, the SNAP PAC System consists of four integrated components:

- SNAP PAC controllers
- PAC Project[™] Software Suite
- SNAP PAC brains
- SNAP I/O^¹

SNAP PAC Controllers

Programmable automation controllers (PACs) are multifunctional, modular controllers based on open standards.

Opto 22 has been manufacturing PACs for over two decades. The standalone SNAP PAC S-series, the rack-mounted SNAP PAC R-series, and the software-based SoftPAC™ all handle a wide range of digital, analog, and serial functions for data collection, remote monitoring, process control, and discrete and hybrid manufacturing.

SNAP PACs are based on open Ethernet and Internet Protocol (IP) standards, so you can build or extend a system easily, without the expense and limitations of proprietary networks and protocols. Wired+Wireless™ models are also available.

PAC Project Software Suite

Opto 22's PAC Project Software Suite provides full-featured, cost-effective control programming, HMI (human machine interface) development and runtime, OPC server, and database connectivity software for your SNAP PAC System.

Control programming includes both easy-to-learn flowcharts and optional scripting. Commands are in plain English; variables and I/O point names are fully descriptive.

PAC Project Basic offers control and HMI tools and is free for download on our website, www.opto22.com. PAC Project

Professional, available for separate purchase, adds one SoftPAC, OptoOPCServer, OptoDataLink, options for controller redundancy or segmented networking, and support for legacy Opto 22 serial *mistic*™ I/O units.

SNAP PAC Brains

While SNAP PAC controllers provide central control and data distribution, SNAP PAC brains provide distributed intelligence for I/O processing and communications. Brains offer analog, digital, and serial functions, including thermocouple linearization; PID loop control; and optional high-speed digital counting (up to 20 kHz), quadrature counting, TPO, and pulse generation and measurement.

SNAPI/O

I/O provides the local connection to sensors and equipment. Opto 22 SNAP I/O offers 1 to 32 points of reliable I/O per module,

depending on the type of module and your needs. Analog, digital, and serial modules are all mixed on the same mounting rack and controlled by the same processor (SNAP PAC brain or rack-mounted controller).

Quality

Founded in 1974, Opto 22 has established a worldwide reputation for high-quality products.

All are made in the U.S.A. at our manufacturing facility in Temecula, California. Because we test each product twice before it leaves our factory, rather than only testing a sample of each batch, we can guarantee most solid-state relays and optically isolated I/O modules for life.

Free Product Support

Opto 22's California-based Product Support Group offers free, comprehensive technical support for Opto 22 products. Our staff of support engineers represents decades of training and experience. Support is available in English and Spanish by phone or email, Monday–Friday, 7 a.m. to 5 p.m. PST.

Additional support is always available on our website: how-to videos, OptoKnowledgeBase, self-training guide, troubleshooting and user's guides, and OptoForums.

In addition, hands-on training is available for free at our Temecula, California headquarters, and you can register online.

Purchasing Opto 22 Products

Opto 22 products are sold directly and through a worldwide network of distributors, partners, and system integrators. For more information, contact Opto 22 headquarters at 800-321-6786 or 951-695-3000, or visit our website at www.opto22.com.

www.opto22.com