sartorius

PR 6251 PanCake[®] Level Sensor



500 kg... 16 t L/LA/LE/LAC

- Easy mounting
- Stainless steel construction
- Hermetically welded sealed, IP68 (depth of 1.5m for 10,000 hrs.), IP 69K
- Ex-version available (LE)
- Direct 4... 20 mA output (LA)
- Only 25/35 mm installation height
- Application
 - Level control for liquid and bulk materials

Product Profile

The PR 6251 range of load cells is specially designed for easy weighing of silos and horizontal tanks.

The unique design principle ensures a very compact construction.

As a result, existing applications can also be upgraded very easily.

The range distinguishes itself above all for its unmatched reliability, robustness and stability, which enable trouble-free operation without adjustment, year after year. Special measuring element geometry ensures that the transmission of force into the sensor is always at the optimum level. This minimizes the effect on measurement accuracy whilst a high overload range, high repeatability and good linearity are maintained.

There is a particularly wide working temperature range attributable to special resistance strain gauge technology. The hermetically sealed enclosure and special TPE cable allow the unit to be used even under extreme operating conditions in harsh production environments. The entire measurement chain can be calibrated without the use of a reference weight.

A version is also available with a direct output of 4...20 mA. This facilitates easy and cost-effective integration into an existing application.

An explosion-proof (Ex) version of this range of load cells is also available, as an option, for use in intrinsically safe environments.

Load cell construction

Hermetically sealed, welded stainless steel construction, filled with Polyurethane

Material

500 kg... 10 t 1.4021 (DIN 17440), 420 S 37 (B.S.) 16 t 1.4542 (DIN 17440), S 604/S 622 (B.S.), 17-4 PH (Int.)

Protection

IP68, IEC 529, equivalent to NEMA 6. The load cell can be submerged in water to a depth of 1.5 m for 10,000 hours.

Cable

Robust, flexible, screened Sheath: Thermopl. Elastomere, Colour: grey (LE: blue, LA/LAC: green) Diameter: 5 mm, wires 4 x 0.35 mm² Length: 5 m **Bending radius** Fixed installation: \geq 50mm Flexible installation: \geq 150mm

Certificate of conformity

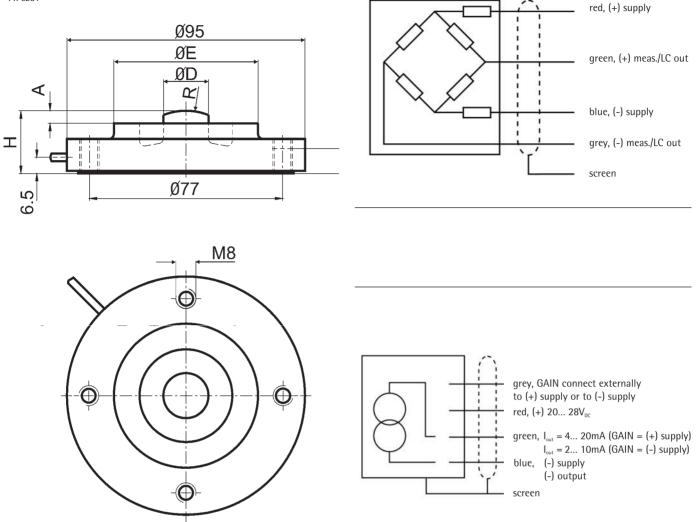
Feature: II 1G EEx ia IIC T6, II 1D IP65 85°C Registration number: PTB 02 ATEX 2059, TÜV 03 ATEX 2301x

Technical Data			L/LE	LA/LAC	
Accuracy class			0.5	0.5	%
Minimum dead load	lowest limit of specified measuring range	E _{min}	0	5	% E _{max}
Rated capacity	highest limit of specified measuring range	E _{max}	s. table	s. table	
Safe overload	upper limit for measurements	Eu	150	120	% E _{max}
Destructive load	danger of mechanical destruction	E _d	300	300	% E _{max}
Rated output	relative output at nominal load	C _n	2.0	16 mA	mV/V
Tolerance on rated output	permissible deviation from rated output	d _c	< 4	< 4	% C _n
Tolerance on zero signal	load cell output signal under unloaded condition	I S _{min}	< 4	4 mA	% C _n
Repeatability error	max. change in load cell output for repeated loading	$\epsilon_{\rm R}$	< 0.1	< 0.1	% C _n
Creep, during 30 min	max. change in load cell output under nominal load	d_{cr}	< 0.1	< 0.1	% C _n
Non-Linearity	max. deviation from best straight line through zero	d_{Lin}	< 0.25	< 0.25	% C _n
Hysteresis	max. difference in load cell output when loading from zero to nominal load and unloading back to zero	d _{hy}	< 0.15	< 0.15	% C _n
Temperature effect on zero	max. change of $S_{min}/10$ K D T over B_T referred to C_n	TK_{smin}	< 0.15	< 0.15	% C _n /10K
Temperature effect on output	max. change of C /10 K D T over $B_{\rm T}$ referred to $C_{\rm n}$	TK _c	< 0.1	< 0.1	% C _n /10K
Input impedance	between supply terminals	R _{LC}	645 ± 60	-	Ω
Output impedance	between measuring terminals	Ro	635 ± 15	-	Ω
Insulation impedance	between measuring circuit and housing 100 $V_{\mbox{\tiny DC}}$	R _{IS}	> 5,000	-	MΩ
Recommended supply voltage	to hold the specified performance	B _u	4 24	20 28	V
Max. supply voltage	permissible for continuous operation without damage	U_{max}	25	25	V
Nominal ambient temp. range	to hold the specified performance	B _T	-10 +70	-10 +55	° C
Usable ambient temp. range	permissible for continuous operation without damage	B _{Tu}	-30 +95	-30 +70	° C
Storage temperature range	Transportation and storage	Вт	-40 +95	-40 +80	° C
Permissible eccentricity	permissible displacement from nominal load line	S _{ex}	10	10	mm
Vibration resistance	resistance against oscillation (IEC 68-2-6 Fc)	-	20 g, 100 h, 10 150 Hz	20 g, 100 h, 10 150 Hz	
Air pressure effects	influence of ambient air pressure on $S_{\scriptscriptstyle{min}}$	PK_{Smin}	≤ 20	≤ 20	g/kPa
Nominal deflection	max. elastic deformation under nominal load	S _{nom}	up to 2 t <0.1/ 16 t < 0.2 mm	up to 2 t <0.1/ 16 t < 0.2 mm	

Definitions to VDI / VDE 2637

The technical data given here serve only as a product description and must not be interpreted as guaranteed characteristics in the legal sense.

PR 6251



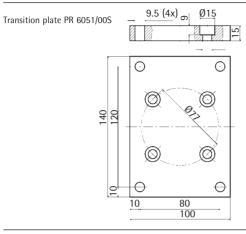
Dimensions in mm

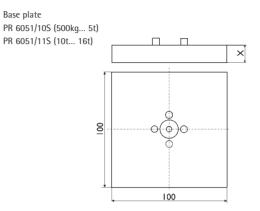
Order information

Туре	Nominal Load Version		Packing Size	Weight	Dime	Dimensions (mm)			
	E _{max}		mm	gross/net	Α	D	Е	Н	R
PR 6251/52	500 kg	L/LA/LE/LAC	220 x 215 x 135	1.2 kg/0.9 kg	5	18	57.5	25	025
PR 6251/13	1 t	L/LA/LE/LAC	220 x 215 x 135	1.2 kg/0.9 kg	5	18	57.5	25	025
PR 6251/23	2 t	L/LA/LE/LAC	220 x 215 x 135	1.2 kg/0.9 kg	5	18	57.5	25	035
PR 6251/33	3 t	L/LA/LE/LAC	220 x 215 x 135	1.2 kg/0.9 kg	5	18	57.5	25	050
PR 6251/53	5 t	L/LA/LE/LAC	220 x 215 x 135	1.2 kg/0.9 kg	5	18	57.5	25	050
PR 6251/14	10 t	L/LA/LE/LAC	220 x 215 x 135	1.4 kg/1.1 kg	8	21.7	57.5	35	070
PR 6251/24	16 t	L/LA/LE/LAC	220 x 215 x 135	1.4 kg/1.1 kg	5	23	67	35	100

Further Options

Туре	Description	Dimensions W x H x D	Order numbers
PR 6051/10S	Baseplate for 500 kg – 5 t	100 x 100 x 15	9405 360 51102
PR 6051/11S	Baseplate for 10t – 16t	100 x 100 x 20	9405 360 51112
PR 6051/00S	Transition plate for 500 kg – 16 t	140 x 100 x 15	9405 360 51002





Dimensions in mm

Dimensions in mm

PR6130/08	Plastic Cable junction box	for all industrial applications, max. 8 load cells	250 x 180 x 90mm	9405 361 30081
PR6130/04	Cable junction box	Aluminium, grey painted, IP 68, for all industrial applications, max. 4 load cells	175 x 80 x 57mm	9405 361 30041
PR6130/64	Stainless steel cable junction box	material stainless steel 1.4301, IP 68, IP 69K, for all industrial, intrinsically safe and W&M applications, max. 4 load cells	195 x 114 x 59mm	9405 361 30642
PR6130/68	Stainless steel cable junction box	material stainless steel 1.4404, IP 68, for all industrial, applications, max. 8 load cells	200 x 160 x 60mm	9405 361 21682
PR6135	Extension cable	for all applications	D = 9mm	9405 361 35 2
PR6135/A	Extension cable, armoured	for all applications, grey	D = 13mm	9405 361 35 9
PR6136	Extension cable	for intrinsically safe applications, blue	D = 11mm	9405 361 36 2
PR6136/A	Extension cable, armoured	for intrinsically safe applications, blue	D = 13mm	9405 361 36 9
PR6151/05C1	Connection cable	with 1 connectors 5m		940536151051
PR6151/05C2	Connection cable	with 2 connectors 5m		940536151052
PR6151/11C1	Connection cable	with 1 connectors 10m		940536151101
PR6151/11C2	Connection cable	with 2 connectors 10m		940536151102
PR6151/21C1	Connection cable	with 1 connectors 20m		940536151201
PR6151/21C2	Connection cable	with 2 connectors 20m		940536151202
PR6151/31C1	Connection cable	with 1 connectors 30m		940536151301
PR6151/31C2	Connection cable	with 2 connectors 30m		940536151302
PR6151/51C1	Connection cable	with 1 connectors 50m		940536151501
PR6151/51C2	Connection cable	with 2 connectors 50m		940536151502
PR6051/02	Connection unit	for connection of 1 or 2 load cells with a digital display in	field housing	940836051021

Sartorius Hamburg GmbH Meiendorfer Straße 205 22145 Hamburg, Germany Tel. +49.40.67960.303 Fax +49.40.67960.383 www.sartorius.com